

Introduction to IFAD's operations

Donal Brown


Associate Vice-President PMD 7 September 2021



IFAD's Active Portfolio At a Glance



Active portfolio by region (IFAD financing)



JUIFAD | FIDA



Financials

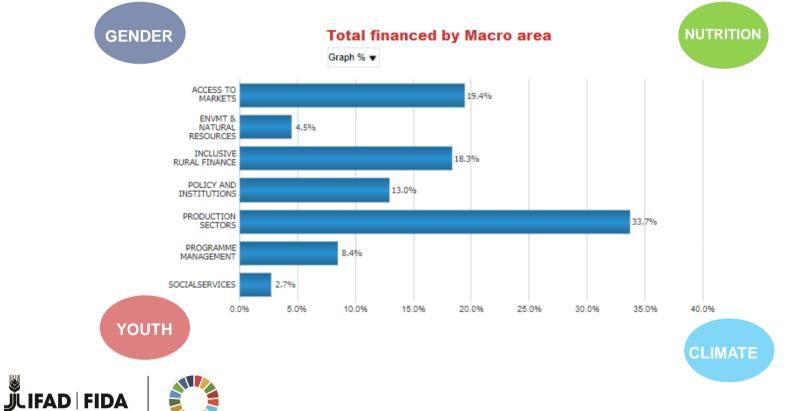
8.5 bn	6.6 bn	5 bn	20.2 bn
IFAD	DOM	INT	Total
financing	Contributions	co financing	financing

Highly Concessional Ordinary DSF Grant 24.2% 12.4% 34.3% 2.03bn Blend

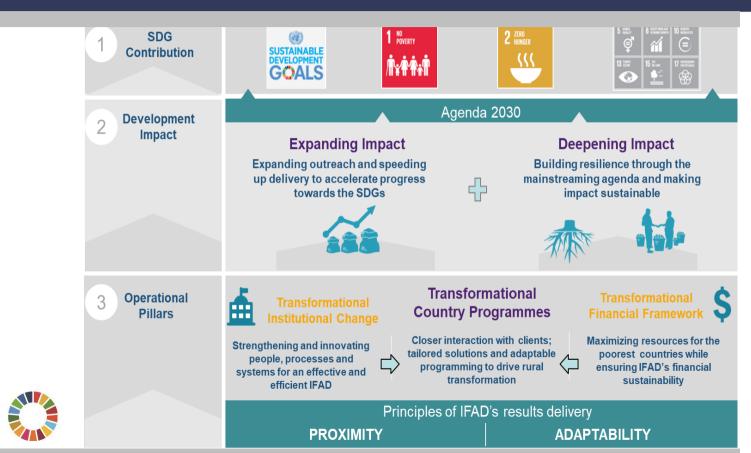
Active portfolio by Financing Terms (IFAD financing)

2.03bn	Blend 12.1%	
l.43bn	1.01bn	

What IFAD invests in



IFAD 12: Theory of change



SDG2 contribution: IFAD's primary mandate





8 100 Groups supported sustainably manage natural resources and climate-related risks

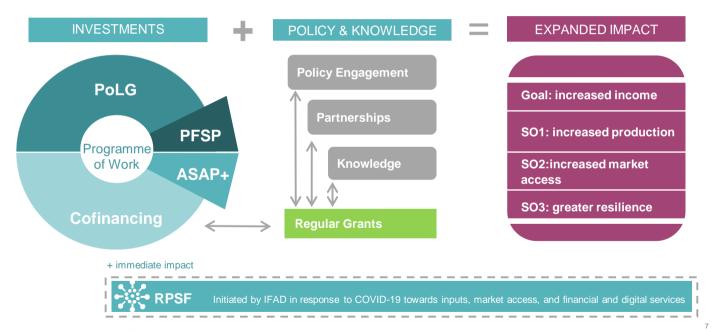
1.6 million Hectares of land brought under climate-resilient practices



Contributions to other SDGs



Transformational country programmes: adapted to changing needs





Transformational Institutional Change: **Decentralisation 2.0**

"First is the decentralization, including the further delegation of decision-making authority to colleagues that are or will be based in the field. Our goal, which was very clearly discussed during the replenishment, is to reach 45 per cent of all staff based in the field by 2025."

- Gilbert Houngbo, acceptance speech on the 17th of February of 2021

